Install R-Studio for Windows

Amar Ahmad New York University in Abu Dhabi







Download RStudio

To download RStudio visit the following website

www.rstudio.com

Click Download RStudio



PRODUCTS ~

SOLUTIONS V LEARN & SUPPORT V



At Posit, our goal is to make data science more open, intuitive, accessible, and collaborative. We provide tools that make it easy for individuals, teams, and enterprises to leverage powerful analytics and gain insights they need to make a lasting impact.



Click Download RStudio



syntax-highlighting editor that supports direct code execution. It also features tools for plotting, viewing history, debugging and managing your workspace.

RStudio Desktop

RStudio Server

RStudio Desktop

Find out more about RStudio Desktop and RStudio Desktop Probelow.

DOWNLOAD RSTUDIO



Click Download RStudio

1: Install R

RStudio requires R 3.3.0+. Choose a version of R that matches your computer's operating system.

DOWNLOAD AND INSTALL R

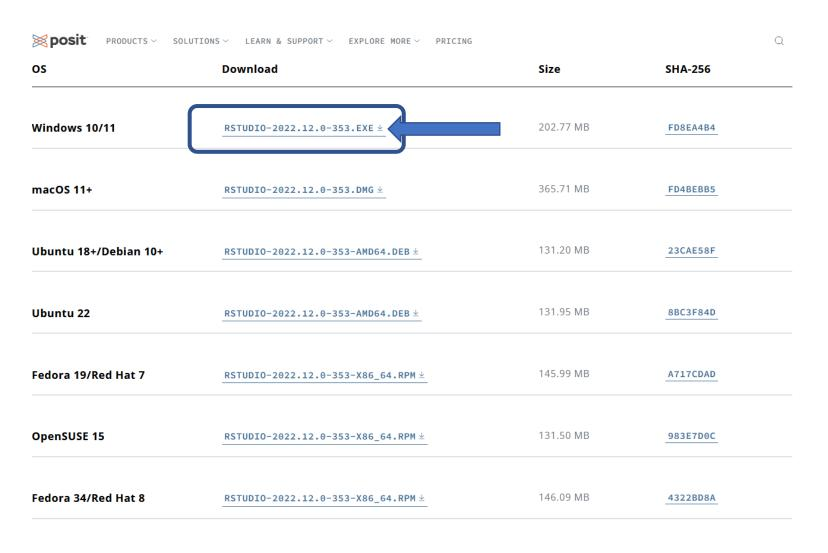
2: Install RStudio

DOWNLOAD RSTUDIO DESKTOP FOR WINDOWS

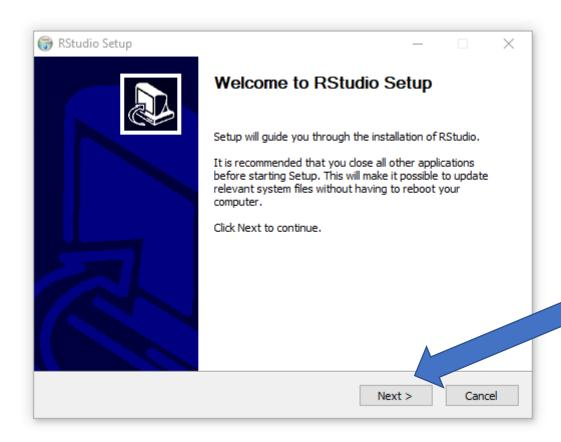
Size: 202.77 MB | SHA-256: FD8EA4B4 | Version: 2022.12.0+353 |

Released: 2022-12-15

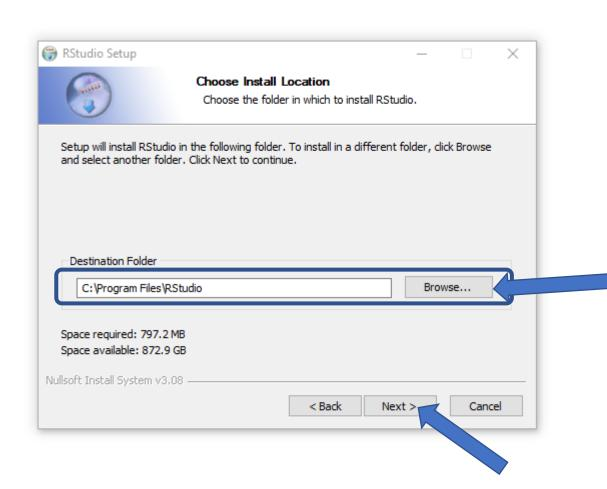
Click Download Rstudio From the operating system that you are working with



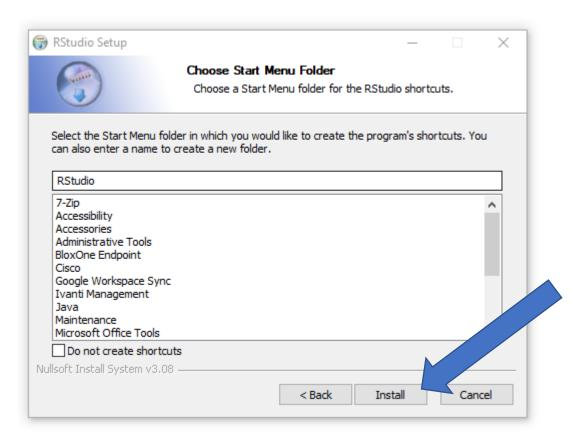
Click Next



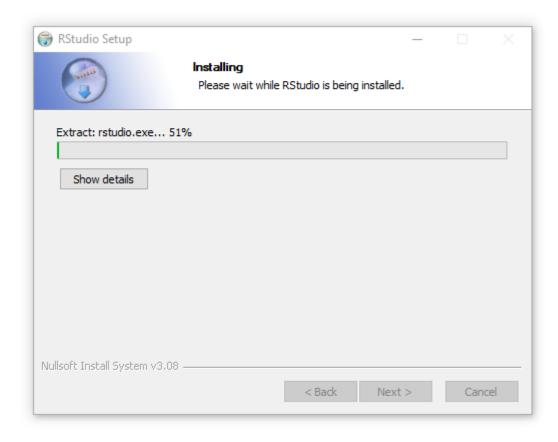
Select where you would like RStudio to Be Installed & Click Next



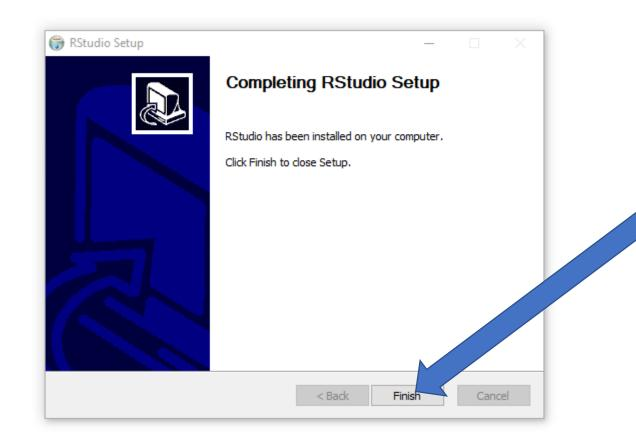
Installation RStudio



Just Wait



Click Finish



Open RStudio

